
# Data-Driven Cyber Vulnerability Maintenance



Theodore T. Allen, Ph.D. (Ted) Associate Professor

Integrated Systems Engineering









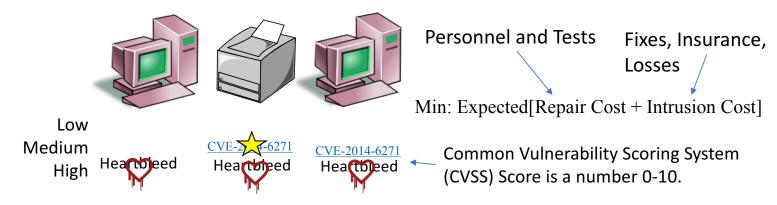






### Description of Use Cases

In our 2014 data set over 91% of intrusions exploit known vulnerabilities. 90% is often quoted.



- Host differ by outside of the firewall, non-general, inside unmanaged, managed, and critical servers
- 30,000 host scan data for 22 months and incident data also, expected discounted sum of costs

### Description of Use Cases: Firewalls & Not-General

• Firewall: Do not accept risk on critical vulnerabilities even for 1 month

Outside Firewall		Normal		Critical			
	Policy	Action	Cost-Prop.	Action	Cost-Prop.		
	Low	Do Nothing	553.84 - 48.41%	Do Nothing	3,006.67 - 85.71%		
	Medium	Do Nothing	581.71 - 51.59%	Do Nothing	3,053.78 - 14.29%		
	High	Do Nothing	674.01 - 0.00%	Research Accept	3,200.87 - 0.00%		
	Critical	Research Accept	786.22 - 0.00%	Research Reject	3,444.21 - 0.00%		
	Avg. Cost		593.09		3,110.98		
Non-General		Windows - Normal		Linux - Normal		Other - Normal	
(Printers, Embedded,)	Policy	Action	Cost-Prop.	Action	Cost-Prop.	Action	Cost-Prop.
	Low	Do Nothing	72.15 - 0.00%	Do Nothing	133.18 - 100.00%	Do Nothing	129.32 - 49.75%
	Medium	Do Nothing	76.05 - 0.00%	Do Nothing	133.76 - 0.00%	Do Nothing	162.93 - 50.25%
	High	Do Nothing	90.40 - 0.00%	Do Nothing	176.87 - 0.00%	Do Nothing	200.50 - 0.00%
	Critical	Do Nothing	113.32 - 0.00%	Research Accept	252.65 - 0.00%	Research Accept	253.05 - 0.00%
	Avg. Cost		76.05		146.42		163.27

- Research accept try to patch but do nothing if no patch is available.
- Research reject try to patch and remediate if no patch is available.

### Description of Use Cases: PCs

Consider backing off patching unmanaged hosts without critical data

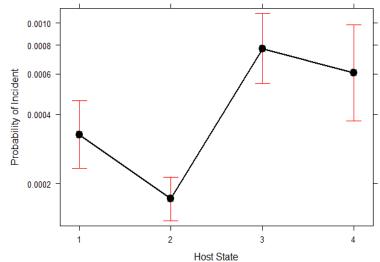
PCs-Unmanaged		Windows - Normal		Linux - Normal		Other - Normal	
	Policy	Action	Cost-Prop.	Action	Cost-Prop.	Action	Cost-Prop.
	Low	Do Nothing	180.84 - 0.80%	Do Nothing	434.79 - 41.08%	Do Nothing	406.91 - 56.90%
	Medium	Do Nothing	190.87 - 99.20%	Do Nothing	451.14 - 55.25%	Do Nothing	449.23 - 43.10%
	High	Do Nothing	216.11 - 0.00%	Do Nothing	569.47 - 3.68%	Do Nothing	519.75 - 0.00%
	Critical	Do Nothing	280.69 - 0.00%	Research Reject	817.64 - 0.00%	Do Nothing	625.97 - 0.00%
	Avg. Cost		201.09		462.82		458.25
PCs-Managed	Policy	Action	Cost-Prop.	Action	Cost-Prop.	Action	Cost-Prop.
	Low	Do Nothing	40.97 - 0.80%	Do Nothing	69.39 - 41.08%	Do Nothing	64.90 - 56.90%
	Medium	Do Nothing	41.36 - 99.20%	Do Nothing	69.79 - 55.25%	Do Nothing	66.86 - 43.10%
	High	Do Nothing	42.96 - 0.00%	Research Accept	72.72 - 3.68%	Research Accept	70.24 - 0.00%
	Critical	Research Accept	44.69 - 0.00%	Research Reject	78.49 - 0.00%	Research Reject	74.59 - 0.00%
	Avg. Cost		41.36		69.74		65.75

- Manually patch or remediate Linux critical vulns. if no patch is available
- \$160, \$400, \$400 as lifetime maintenance savings per host managed.

### Description of Cases: Critical Servers

• Critical servers → expensive incidents making big maintenance costs

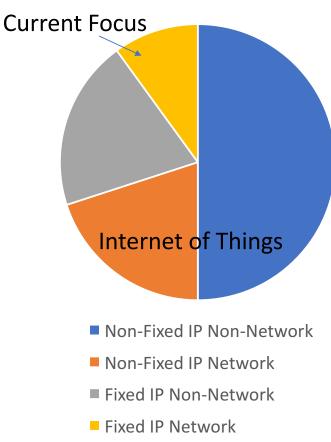
Critical Servers	Policy	Action	Cost-Prop.
	Low	Do Nothing	2,582.70 - 100.00%
	Medium	Research Accept	2,742.93 - 0.00%
	High	Research Accept	3,023.48 - 0.00%
	Critical	Research Reject	3,267.99 - 0.00%
	Avg. Cost		2,810.30



- Patching medium vulnerabilities is advised.
- Remediating critical vulnerabilities with no patches is advised.

### Non-Fixed IP (Phones, laptops,...) and Policy

- Create a list of cell phones and laptops
- Use smart sampling to select hosts for vulnerability scanning
- Scan hosts and inspect for incidents
- Develop optimal scanning and maintenance policy
- Future: Closed loop control with scans and patching actions or tickets



### Pilots deployed to date and level of support

Description	Date Started	Date Results	Commitment
Firewalls,,Non-General	April 2017	October 2017	≤ 65 buildings
PCs: Unmanaged	April 2017	October 2017	≤ 65 buildings
Critical Servers	April 2017	October 2017	≤ 65 buildings
Sampling non-fixed IPs	April 2017	October 2017	1 department
Automatic control	Not yet	Not yet	1 department

- General lack of willingness to ignore high and critical vulnerabilities.
- Willingness to patch selected mediums.
- Willingness to remediate or manually patch selected vulnerabilities with no patches

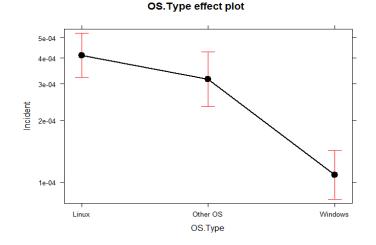
Operational technical requirements: OS, integration with current software, etc.

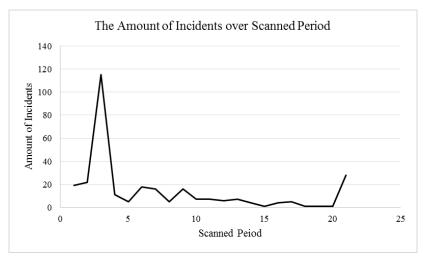
#### **Vulnerability Policy**

- Firewall,...,PC,...critical server policy...likely immediately relevant
- Ideally: Local vulnerability scan and incident data → Tailored policy
- Want: Aggregate data to measure success
  Non-Fixed IP Sampling
- Need: List and staff willingness to bring in phones & laptops for scans

#### **Closed Loop Control**

 Want: Management software API for closed loop control





## Questions?

### **Host Evolution**



#### Max CVSS

1-None or Low			
2-Medium	0	0	
3-High			0
4-Critical			
5-Compromised			

		Period	Period 1	. Р	erio	d 2	Period 3	•••
		Action	Auto-Pa	tch A	\uto-	Patch	Manual-A	ccept
Act=(1,0)			Low -1 N	∕led-N	<b>/</b> 12	High-3	Critical-4	Attack-5
Auto-Pato	:h	Low-1	48504	4	02	11	5	15
Only		Med-2	317	490	30	244	132	96
		High-3	1		25	214	1	9
	(	Critical-4	0		9	1	67	4
		Attack-5	15		62	4	5	11

-3	18	257	257	1	2
-4	13	76	2	457	13
-5	6	16	1	14	1

#### Data Driven Markov Decision Processes (DDMDP)

$$Y_t|Y_{t-1}, a_{t-1}, \mathbf{p}_{(k)}^{a_{t-1}}, (k) \sim Multinomial[Row_{Y_{t-1}}(\mathbf{p}_{(k)}^{a_{t-1}})]$$

#### Additional expectation as compared with MDP

$$\max_{\mathbf{x}_1,\dots,\mathbf{x}_{H-1}} \sum_{k=1}^q P(k) E_{Y_1,Y_2,\dots,Y_H} \left[ \sum_{t=1}^{H-1} \gamma^{t-1} r_{Y_t | \mathbf{p}_{(k)}^{a_t},Y_{t+1} | \mathbf{p}_{(k)}^{a_{t-1}},\theta_{t-1},(k)} + \gamma^{H-1} r_{Y_H}^0 \right].$$

• Delage and Mannor (2010) OR problem is "intractable" and proposed approximate methods (hierarchical model).